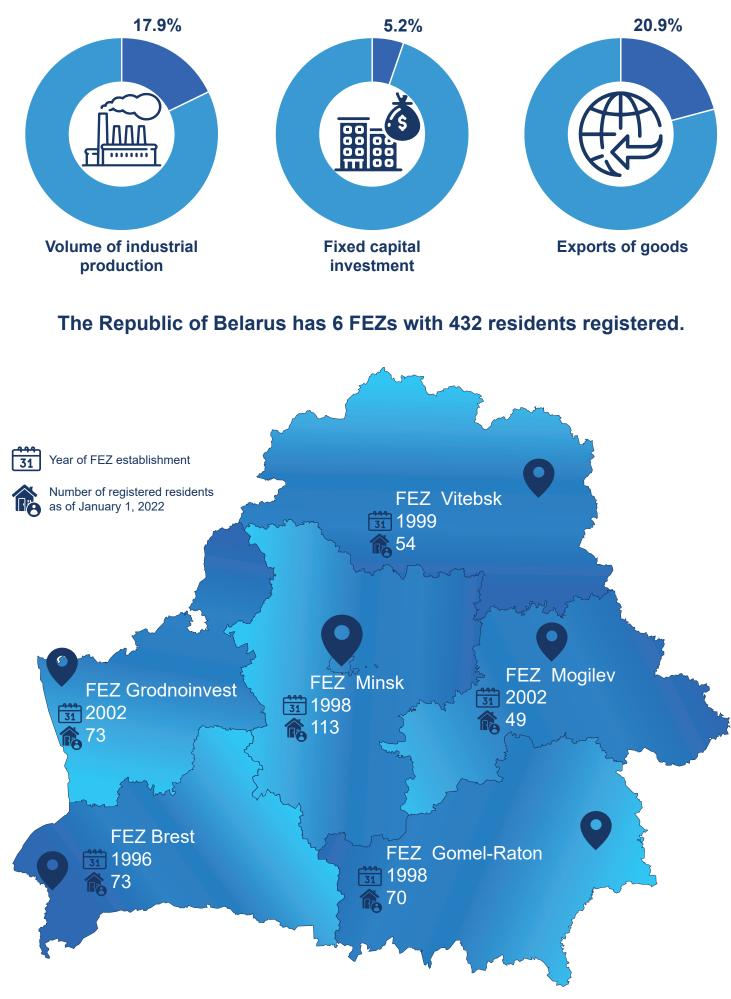
## FREE ECONOMIC ZONES OF THE REPUBLIC OF BELARUS IN 2021

## Contribution of FEZ residents to the main macroeconomic indicators



Activities carried out by FEZ residents

(% of the total number of active residents)







Agriculture, forestry and fishing 2.1



Trade 3.3



Professional, scientific and technical activities 1.2







Construction 1.2



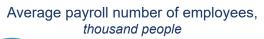
Transportation 2.1



Administrative and support service activities 1.0


## **Dynamics of development of FEZ residents**

2020 2021




135.3 135.9

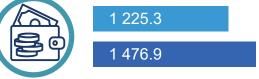
## Volume of industrial production, *billion rubles*

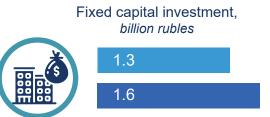


Profit from sales of products, goods, works, services, *billion rubles* 



Nominal gross average monthly wages, *rubles* 





Contributions to the budget and extra-budgetary funds, *billion rubles* 

