FOREIGN TRADE IN SERVICES OF THE REPUBLIC OF BELARUS IN 2021









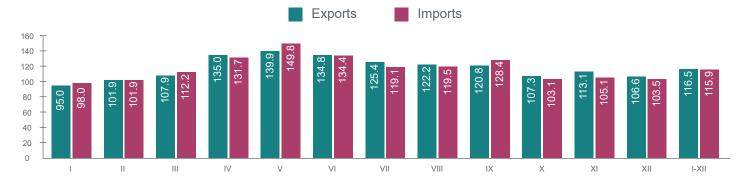
\$ 10 237.9 mlnExports

\$ 5 674.8 mln Imports

\$ 4 563.1 mln
Balance

Trends in exports and imports of services

(based on the Balance of Payments methodology; as percent to the corresponding period of the previous year)



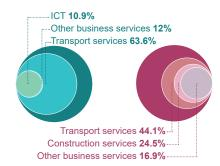
Exports and imports of services by county

(based on the methodology of foreign trade statistics)



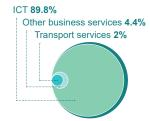
Russian Federation

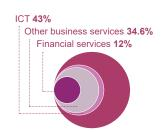




USA

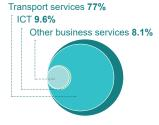


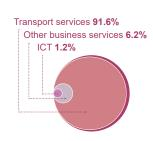




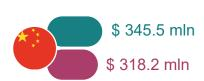
Lithuania

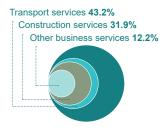


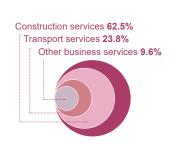




China

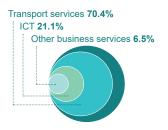


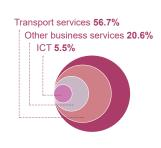




Germany







Exports and imports of services by main types

