

#### National Statistical Committee of the Republic of Belarus

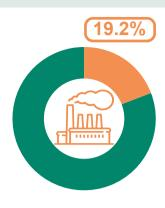
# FREE ECONOMIC ZONES OF THE REPUBLIC OF BELARUS

2024

## Contribution of FEZ residents to the main macroeconomic indicators



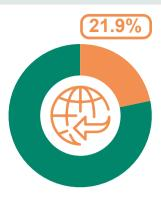
Gross domestic product



Volume of industrial production

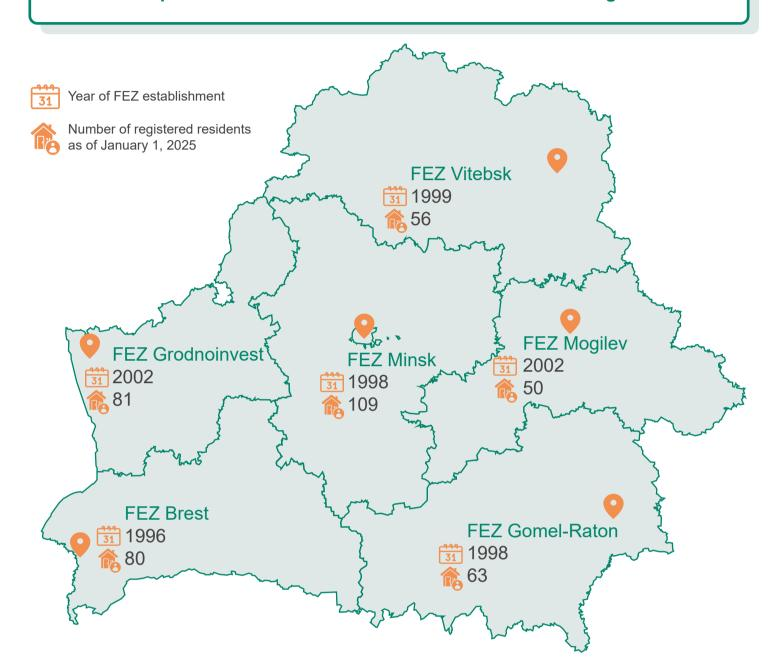


Fixed capital investment



**Exports of goods** 

#### The Republic of Belarus has 6 FEZs with 439 residents registered



#### Activities carried out by FEZ residents

(% of the total number of active residents)



Manufacturing





Trade 4.0



Transportation

2.4



Agriculture, forestry and fishing

2.4



Real estate activities

2.1



Construction





Water supply; waste management and remediation activities

0.7



Professional, scientific and technical activities

0.2

### Dynamics of development of FEZ residents

2023

2024

Average payroll number of employees, people



136 148

136 479

Volume of industrial production, million rubles



33 724.5

38 803.9

Profit from sales of products, goods, works, services, million rubles

4 296.0



Tel: +375 17 379 72 03

E-mail: torg@belstat.gov.by

----

Nominal gross average monthly wages, rubles



2 025.6

2 460.6

Fixed capital investment, million rubles



1 379.4 1 682.0

Contributions to the budget and

extra-budgetary funds, million rubles



2 931.5

4 979.4

When using the information the reference to the National Statistical Committee of the Republic of Belarus is mandatory.

Provided for information purposes.

Address: 12, Partizansky avenue, 220070, Minsk, Belarus